



Industrial 4-Port 10/100/1000T + 2-Port 100/1000X SFP Ethernet Switch

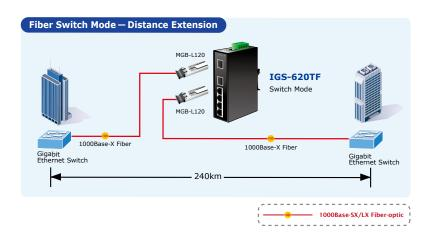


Flexible, Reliable and Industrial-grade Network Distance Extension Solution

PLANET IGS-620TF is an Industrial 6-port full Gigabit Ethernet Switch providing nonblocking wire-speed performance and great flexibility for Gigabit Ethernet extension in harsh industrial environment. It provides 4-port 10/100/1000Base-T RJ-45 copper and 2 extra 100/1000Base-X SFP fiber optic interfaces delivered in an IP30 rugged strong case with redundant power system. The IGS-620TF is well suited for applications in deploying surveillance system, and securing control and wireless service in climatically demanding environments with wide temperature range from -40 to 75 degrees C.

Fiber-Optical Link Capability Enables Extension of Network Deployment

The two SFP slots are compatible with 100Base-FX or 1000Base-SX / LX / WDM through SFP (Small Form Factor Pluggable) fiber-optic transceivers. The fiber optical uplink capability guarantees the throughput to all nodes hooked into the network and the Gigabit Ethernet distance can be extended from 550 meters (Multi-Mode fiber cable) up to 10/20/30/40/50/70/120 kilometers (Single-Mode fiber cable), also the Fast Ethernet distance can be extended from 2km (Multi-Mode fiber cable) up to 20/40/60 kilometers (Single-Mode fiber cable). They are well suited for applications within the factory data centers and distributions.



Physical Port

- 4-port 10/100/1000Base-T RJ-45 with auto MDI / MDI-X function
- 2-port SFP slot interface, SFP supports 1000Base-X and 100Base-FX transceiver via DIP switch configured

Fiber Port Redundancy

- Link status auto-detect and redundant on Dual ports with the same connector type
- Only Primary-Port is active at a time, the Backup-Port is blocked
- When Primary-Port link failure occurs, the traffic will swap to Backup-Port automatically.
- Once the Primary-Port status is back to link-up, the traffic will swap from Backup-Port to Primary-Port.

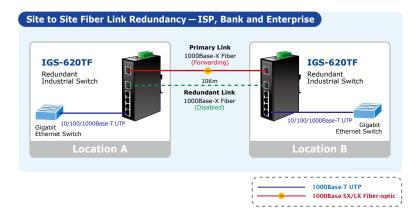
Layer 2 Features

- Supports Auto-negotiation and 10/100Mbps half / full duplex and 1000Mbps full duplex mode
- High performance Store and Forward architecture, runt/CRC filtering eliminates erroneous packets to optimize the network bandwidth
- Prevents packet loss with back pressure (Half-Duplex) and IEEE 802.3x PAUSE frame flow control (Full-Duplex)
- · 9K Jumbo Frame Size support
- · Backplane (Switching Fabric): 12Gbps
- Integrated address look-up engine, support 1K absolute MAC addresses
- · Automatic address learning and address aging
- CSMA/CD Protocol



Adjustable 6-Port Switch Mode or 4 + 2 Fiber Redundant Mode

The two SFP slots allow to change the operation mode with its built-in DIP switch. Via the built-in DIP switch, the IGS-620TF can be configured as 6-port Ethernet switch or 4+2 fiber redundant mode. With the 6-port switch mode, the IGS-620TF can operate in Store-and-Forward mechanism with high performance; on the other hand, when in the 4+2 fiber redundant mode, it provides rapid fiber redundancy of link for highly critical Ethernet applications. The redundant mode also supports auto-recovering function. If the destination port of a packet is link-down, it will forward the packet to the other port of the backup pair.



Environmentally Hardened Design

The IGS-620TF is equipped with the slim-type IP30 metal case for easy deployment in heavy Industrial demanding environments. With IP30 industrial case protection, the IGS-620TF provides a high level of immunity against electromagnetic interference and heavy electrical surges which are usually found on plant floors or in curb side traffic control cabinets. Being able to operate under the temperature range from -40 to 75 degrees C, the IGS-620TF can be placed in almost any difficult environment. The IGS-620TF also allows either DIN rail or wall mounting for efficient use of cabinet space.

Convenient and Reliable Power System

To enhance the operation reliability and flexibility, the IGS-620TF is equipped with two DC power input connectors for redundant power supply installation. It also possesses an integrated power supply source with wide-ranging voltages (12 to 48V DC or 24V AC) for worldwide high availability applications requiring dual or backup power inputs.

Industrial Case / Installation

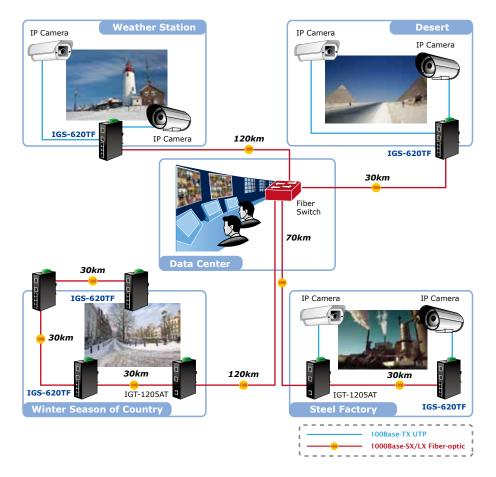
- Slim IP30 metal case protection
- · DIN Rail and Wall Mount Design
- · Redundant Power Design
 - 12 to 48V DC, redundant power with polarity
 - reverse protect function
 - AC 24V power adapter acceptable
- · Supports EFT protection 6000 VDC for power line
- Supports 6000 VDC Ethernet ESD protection
- · -40 to 75 degrees C operating temperature



Application

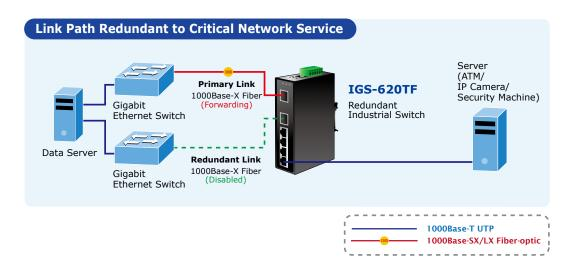
Hardened Environment Application

The IGS-620TF Industrial Gigabit Ethernet Switch offers full port Gigabit speed. It provides very high reliability and security features to make sure the continuous operation in harsh environments such as control cabinet of transportation, factory, outdoors and places where extreme low or high temperatures can be experienced. Moreover, the IGS-620TF is also compatible with 100Mbps and 1000Mbps SFP transceivers to provide a strong, stable and long-distance connection and flexible industrial networking deployment.



Redundancy Application

The IGS-620TF Industrial Gigabit Ethernet Switch provides rapid fiber redundancy of link for highly critical Ethernet applications. The redundant-mode supports auto-recover function. If the destination port of a packet is link-down, it forwards the packet to the other port of the backup pair.






Specifications

Model		IGS-620TF					
Hardware Specification	IS						
Copper Ports		4 x 10/100/1000Base-T RJ-45 TP Auto-MDI/MDI-X, Auto-Negotiation					
SFP / mini-GBIC Slots		2 1000Base-SX/LX/BX SFP interfaces (Port-5 and Port-6) Compatible with 100Base-FX SFP					
DIP Switch		 DIP-1: SFP Port 5 1000Base-X (default) / 100Base-FX DIP-2: SFP Port 6 1000Base-X (default)/ 100Base-FX DIP-3: Switch mode / Fiber Redundant mode 					
Connector		Removable 6-pin terminal block Pin 1/2 for Power 1; Pin 3/4 for fault alarm; Pin 5/6 for Power 2					
Alarm		Provides one relay output for power failure Alarm Relay current carry ability: 1A @ DC 24V					
LED		3 x LED for System and Power: • Green: DC Power 1 • Green: DC Power 2 • Green: Power Fault 2 x LED for Per Copper Port (Port-1~Port-4): • Green: 1000 LNK/ACT • Orange:100 LNK/ACT 1 x LED for Per mini-GBIC interface (Port-5 and Port-6) • Green: LNK/ACT					
ESD Protection		6KV DC					
EFT Protection		6KV DC					
Enclosure		IP30 type metal case					
Installation		DIN rail kit and wall mount ear					
Dimensions (W x D x H	H)	135 x 87 x 32mm					
Weight		503g					
Power Requirements		DC 12~48V or AC 24V Redundant power with polarity reverses protection function					
Power Consumption /	Dissipation	7.2watts / 24BTU					
·	Twisted-Pair	10Base-T: 2-Pair UTP CAT. 3, 4, 5, up to 100 meters 100Base-TX: 2-Pair UTP CAT. 5, 5e up to 100 meters 1000Base-T: 4-Pair UTP CAT. 5e, 6 up to 100 meters					
Cable	Fiber-Optic Cable	 1000Base-SX : 50/125µm or 62.5/125µm multi-mode fiber optic cable, up to 550m 1000Base-LX : 9/125µm single-mode fiber optic cable, up to 10/20/30/40/50/70/120 kilometers (vary on SFP module) 100Base-FX : 50/125µm or 62.5/125µm multi-mode fiber optic cable, up to 2 kilometers 9/125µm single-mode fiber optic cable, up to 20/40/60 kilometers (vary on SFP module) 					
Switch Specification							
Switch Processing Sch	neme	Store-and-Forward					
Address Table		1K entries					
Flow Control		Back pressure for half duplex					
Switch fabric		IEEE 802.3x Pause Frame for full duplex					
Throughput (packet per second)		8.93Mpps@64bytes					
Maximum Transmit Unit		9216 bytes					
Speed		SX/LX: 2000Mbps (full-duplex) FX: 200Mbps (full-duplex) TP: 10/20Mbps, 100/200Mbps, 2000Mbps					
Standards Conformanc	e						
Standards Compliance		IEEE 802.3 Ethernet / 10Base-T IEEE 802.3u Fast Ethernet / 100Base-TX IEEE 802.3ab Gigabit Ethernet / 1000Base-T IEEE 802.3z Gigabit Ethernet / 1000Base-SX/LX IEEE 802.3x Full-Duplex Flow Control					



Regulation Compliance	FCC Part 15 Class A, CE
Stability Testing	IEC60068-2-32(Free fall) IEC60068-2-27(Shock) IEC60068-2-6(Vibration)
Environment	
Temperature	Operating: -40~75 degrees C Storage: -40~75 degrees C
Humidity	Operating: 5~95% (Non-condensing) Storage: 5~95% (Non-condensing)

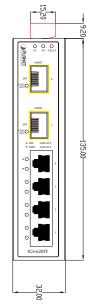
Dimensions

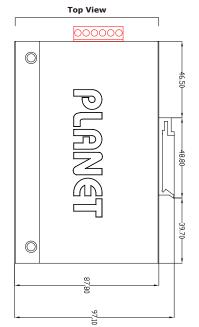


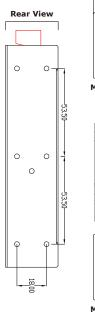
Bottom View

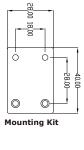
 \bigcirc

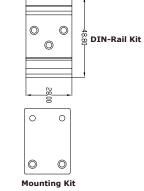
Д











Dimensions (unit = mm)



Ordering Information

IGS-620TF

Industrial 4-Port 10/100/1000T + 2-Port 100/1000X SFP Ethernet Switch

Related SFP Transceivers

Fast Ethernet Transceiver (100Base-X SFP)

Model	Speed (Mbps)	Connector Interface	Fiber Mode	Distance	Wavelength (nm)	Operating Temp.
MFB-FX	100	LC	Multi Mode	2km	1310nm	0 ~ 60°C
MFB-F20	100	LC	Single Mode	20km	1310nm	0~60°C
MFB-F40	100	LC	Single Mode	40km	1310nm	0~60°C
MFB-F60	100	LC	Single Mode	60km	1310nm	0~60°C
MFB-F120	100	LC	Single Mode	120km	1550nm	0~60°C
MFB-TFX	100	LC	Multi Mode	2km	1310nm	-40 ~ 75°C
MFB-TF20	100	LC	Single Mode	20km	1550nm	-40 ~ 75°C

Fast Ethernet Transceiver (100Base-BX, Single Fiber Bi-Directional SFP)

Model	Speed (Mbps)	Connector Interface	Fiber Mode	Distance	Wavelength (TX)	Wavelength(RX)	Operating Temp.
MFB-FA20	100	WDM(LC)	Single Mode	20km	1310nm	1550nm	0 ~ 60°C
MFB-FB20	100	WDM(LC)	Single Mode	20km	1550nm	1310nm	0~60°C
MFB-TFA20	100	WDM(LC)	Single Mode	20km	1310nm	1550nm	-40 ~ 75°C
MFB-TFB20	100	WDM(LC)	Single Mode	20km	1550nm	1310nm	-40 ~ 75°C
MFB-TFA40	100	WDM(LC)	Single Mode	40km	1310nm	1550nm	-40 ~ 75°C
MFB-TFB40	100	WDM(LC)	Single Mode	40km	1550nm	1550nm	-40 ~ 75°C

Gigabit Ethernet Transceiver (1000Base-X SFP)

Model	Speed (Mbps)	Connector Interface	Fiber Mode	Distance	Wavelength (nm)	Wavelength
MGB-GT	1000	Copper		100m		0~60°C
MGB-SX	1000	LC	Multi Mode	550m	850nm	0~60°C
MGB-SX2	1000	LC	Multi Mode	2km	1310nm	0~60°C
MGB-LX	1000	LC	Single Mode	10km	1310nm	0~60°C
MGB-L30	1000	LC	Single Mode	30km	1310nm	0~60°C
MGB-L40	1000	LC	Single Mode	40km	1550nm	0~60°C
MGB-L50	1000	LC	Single Mode	50km	1550nm	0~60°C
MGB-L70	1000	LC	Single Mode	70km	1550nm	0~60°C
MGB-L120	1000	LC	Single Mode	120km	1550nm	0~60°C
MGB-TSX	1000	LC	Multi Mode	550m	850nm	-40 ~ 75°C
MGB-TLX	1000	LC	Single Mode	10km	1310nm	-40 ~ 75°C
MGB-TL30	1000	LC	Single Mode	30km	1310nm	-40 ~ 75°C
MGB-TL50	1000	LC	Single Mode	50km	1550nm	-40 ~ 75°C



Gigabit Ethernet Transceiver (1000Base-BX, Single Fiber Bi-Directional SFP)

Model	Speed (Mbps)	Connector Interface	Fiber Mode	Distance	Wavelength (TX)	Wavelength (RX)	Operating Temp.
MGB-LA10	1000	WDM(LC)	Single Mode	10km	1310nm	1550nm	0~60°C
MGB-LB10	1000	WDM(LC)	Single Mode	10km	1550nm	1310nm	0~60°C
MGB-LA20	1000	WDM(LC)	Single Mode	20km	1310nm	1550nm	0~60°C
MGB-LB20	1000	WDM(LC)	Single Mode	20km	1550nm	1310nm	0~60°C
MGB-LA40	1000	WDM(LC)	Single Mode	40km	1310nm	1550nm	0~60°C
MGB-LB40	1000	WDM(LC)	Single Mode	40km	1550nm	1310nm	0~60°C
MGB-LA60	1000	WDM(LC)	Single Mode	60km	1310nm	1550nm	0~60°C
MGB-LB60	1000	WDM(LC)	Single Mode	60km	1550nm	1310nm	0~60°C
MGB-TLA10	1000	WDM(LC)	Single Mode	10km	1310nm	1550nm	0~60°C
MGB-TLB10	1000	WDM(LC)	Single Mode	10km	1550nm	1310nm	-40 ~ 75°C
MGB-TLA20	1000	WDM(LC)	Single Mode	20km	1310nm	1550nm	-40 ~ 75°C
MGB-TLB20	1000	WDM(LC)	Single Mode	20km	1550nm	1310nm	-40 ~ 75°C
MGB-TLA40	1000	WDM(LC)	Single Mode	40km	1310nm	1550nm	-40 ~ 75°C
MGB-TLB40	1000	WDM(LC)	Single Mode	40km	1550nm	1310nm	-40 ~ 75°C
MGB-TLA60	1000	WDM(LC)	Single Mode	60km	1310nm	1550nm	-40 ~ 75°C
MGB-TLB60	1000	WDM(LC)	Single Mode	60km	1550nm	1310nm	-40 ~ 75°C

PLANET Technology Corporation

 11F., No.96, Minquan Rd., Xindian Dist., New Taipei City

 231, Taiwan (R.O.C.)

 Tel: 886-2-2219-9518

 Fax: 886-2-2219-9518

 Email: sales@planet.com.tw

 www.planet.com.tw

F©CE

C-IGS-620TF

PLANET reserves the right to change specifications without prior notice. All brand names and trademarks are property of their respective owners. Copyright © 2013 PLANET Technology Corp. All rights reserved.